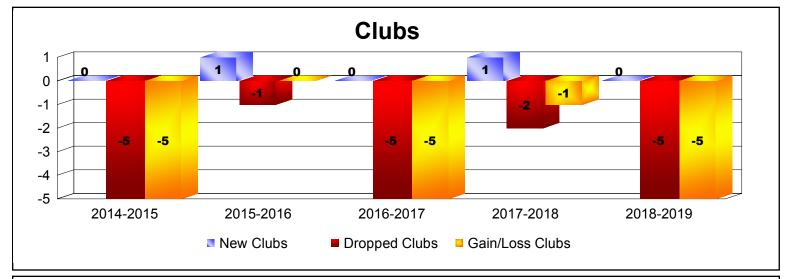
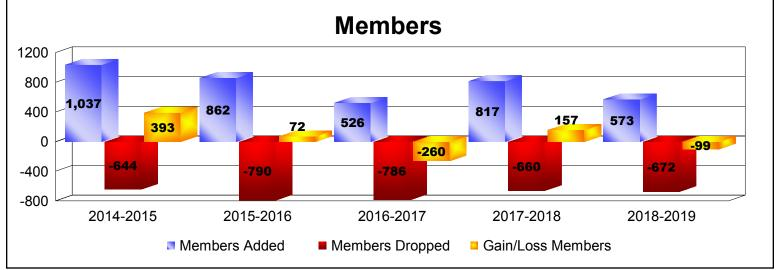
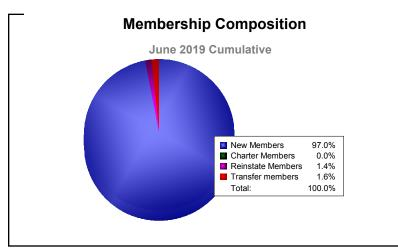
District 335 B

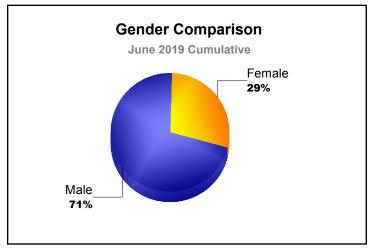
As of June 2019 Cumulative

Year	New Clubs	Dropped Clubs	Gain/ Loss Clubs	New Members	Charter Members	Reinstate Members	Transfer Members	Total Member Added	Total Members Dropped	Gain/ Loss Members
2014-2015	0	-5	-5	996	0	6	35	1037	-644	393
2015-2016	1	-1	0	805	31	7	19	862	-790	72
2016-2017	0	-5	-5	480	0	20	26	526	-786	-260
2017-2018	1	-2	-1	739	30	14	34	817	-660	157
2018-2019	0	-5	-5	556	0	8	9	573	-672	-99
Average	0	-4	-3	715	12	11	25	763	-710	53









MBR0065 Page 1 of 1 10/3/2019 3:09:09PM